



PO Box 450 Rock Hill, SC 29731 September 2012

INTRODUCTION

The building permit data contained in this report is supplied by local building and planning officials throughout the region. The numbers shown reflect the actual number of permits issued during the second quarter (April-June) of 2012. The value of these permits also is shown. In addition to the permit totals, we have attempted to give local officials some sense of the growth occurring within their areas via the color coded census tract maps that also are included.

Catawba Regional collects building permit data by county, municipality and census tract for the major residential categories, as well as commercial and industrial. The data we collect is for new construction only with the exception of some industrial permits that represent upgrades to existing facilities. Our computerized database contains permit information from 1996 to the present.

Any questions you may have about the report or our permit database in general can be directed to Mike Vead at (803) 327-9041.

NOTE: Catawba Regional COG does not insure the accuracy of the data presented in this report. Reasonable efforts have been made to validate the data's accuracy.

The Catawba Region "At a Glance" April-June 2012

York County

Single Family Permits

Number: 263 Value: \$ 72,561,739

Mobile Home Permits

Number: 16 Value: \$ 380,565

Commercial Permits

Number: 15 Value: \$ 6,673,508

Industrial Permits

Number: 2 Value: \$807,800

* Multi Family Units

Chester County

Single Family Permits

Union County

Single Family Permits

Mobile Home Permits

Number: 3

Number: 2

Value: \$ 349,522

Value: \$ 35,980

Number: 5 Value: \$ 764,908

Mobile Home Permits

Number: 1 Value: \$ 73,946

Commercial Permits

Number: 1 Value: \$ 10,199,711

Lancaster County

Single Family Permits

Number: 166 Value: \$ 43,127,579

Mobile Home Permits

Number: 1 Value: \$ 13,800

Commercial Permits

Number: 5 Value: \$ 8,643,814

Chester County "At a Glance" April-June 2012

Chester County*

Single Family Permits

Number: 5 Value: \$ 764,908

Mobile Home Permits

Number: 1 Value: \$ 73,946

Commercial Permits

Number: 1 Value: \$ 10,199,711

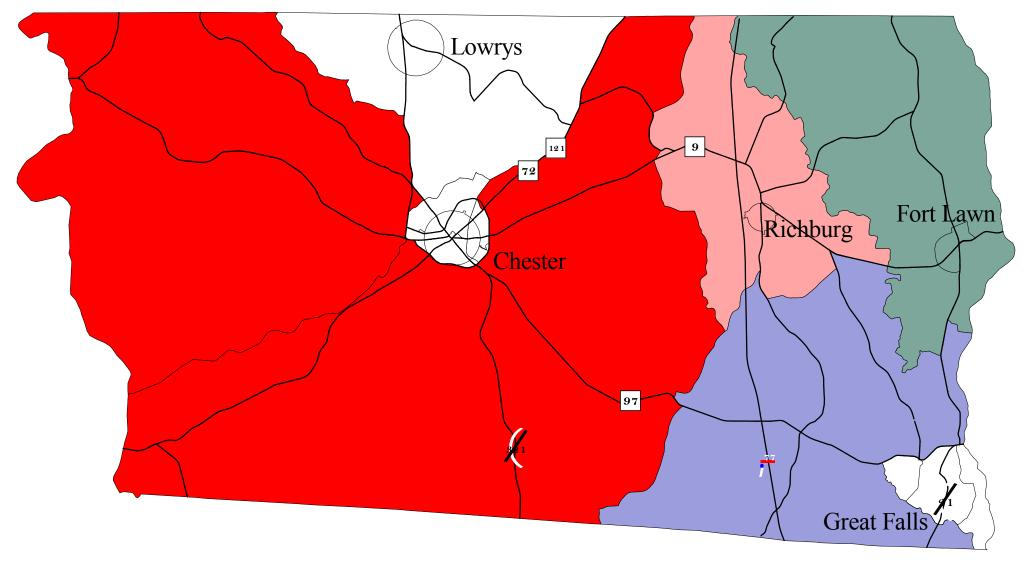
* Total s for the entire County

Chester


Commercial Permits

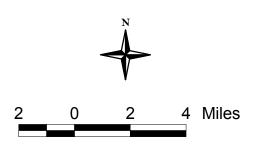
Number: 1 Value: \$ 10,199,711

Source: Chester County Building and Zoning Department



Chester County
Residential Building Permit
Activity By Census Tract
April-June
2012







Lancaster County "At a Glance" April-June 2012

Lancaster County*

Single Family Permits

Number: 166 Value: \$ 43,127,579

Mobile Home Permits

Number: 1 Value: \$ 13,800

Commercial Permits

Number: 5 Value: \$ 8,643,814

*Totals for the entire County

Lancaster

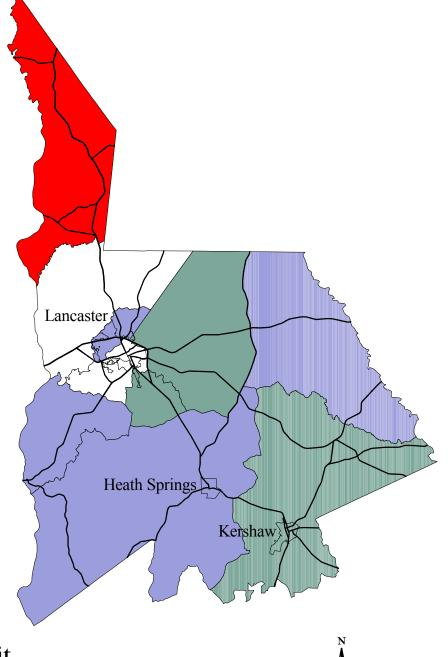
Single Family Permits

Number: 1 Value: \$ 225,562

Commercial Permits

Number: 1 Value: \$ 5,518,134

Source: Lancaster County Building and Zoning Department City of Lancaster Office of Building, Licensing and Zoning

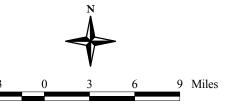


Lancaster County
Residential Building Permit
Activity By Census Track
April-June
2012

Number Of Permits
0

2 - 4 5 - 151

152







Union County*

Single Family Permits

Number: 3 Value: \$ 349,522

Mobile Home Permits

Number: 2 Value: \$ 35,980

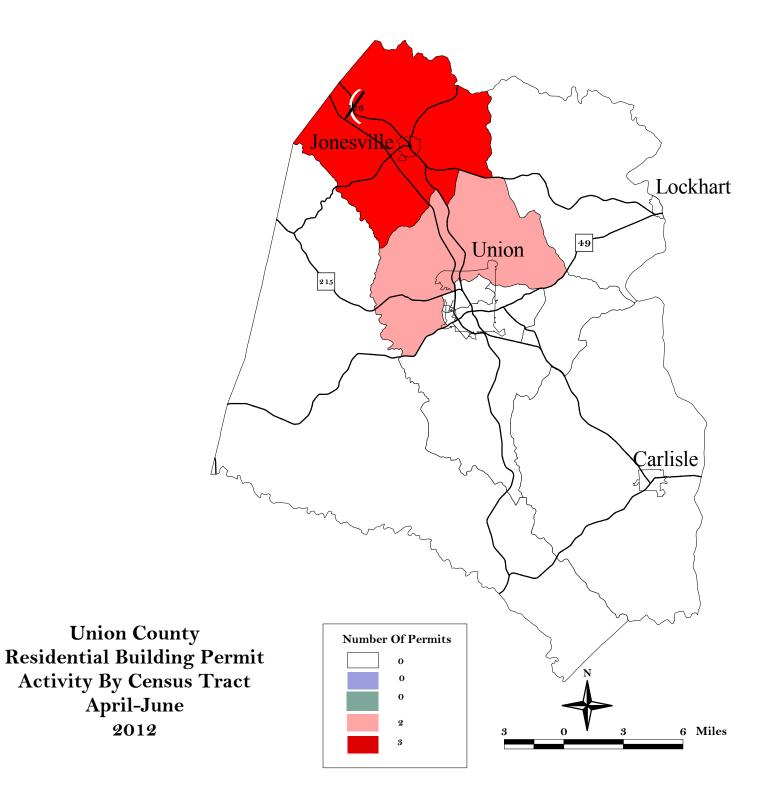
*Totals for the entire County

Union

No Permits

Source: Union County Assessors Office

City of Union Building and Zoning Department



2012



Source: York County Building and Codes Department
Town of Clover Building Codes Department
Town of Fort Mill Building and Codes Department
City of Rock Hill Building and Codes Department
City of York Planning Department
City of Tega Cay Development Services

York County "At a Glance" April-June 2012

York County*

Clover

Single Family Permits
Number: 8 Value: \$ 1,749,000

Commercial Permits

Number: 1 Value: \$ 1,709,500

Number: 263 Value: \$ 72,561,739

Mobile Home Permits

Single Family Permits

Number: 16 Value: \$ 380,565

Commercial Permits

Number: 15 Value: \$ 6,673,508

Industrial Permits

Number: 2 Value: \$ 807,800

*Totals for the entire County

Tega Cay

Single Family Permits

Number: 15 Value: \$ 5,163,930

York

Single Family Permits

Number: 2 Value: \$ 267,657

Commercial Permits

Number: 1 Value: \$ 397,023

Rock Hill

Single Family Permits

Number: 36 Value: \$ 9,026,622

Commercial Permits

Number: 2 Value: \$ 1,789,328

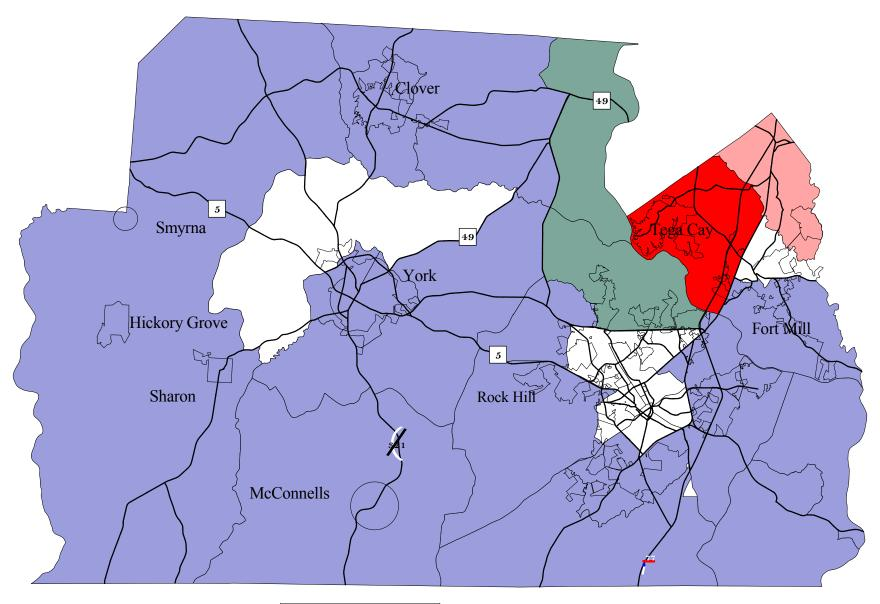
Fort Mill

Single Family Permits

Number: 30 Value: \$ 12,256,079

Commercial Permits

Number: 4 Value: \$ 666,649



York County
Residential Building Permit
Activity By Census Tract
April-June
2012

