



PO Box 450 Rock Hill, SC 29731 March 2013

INTRODUCTION

The building permit data contained in this report is supplied by local building and planning officials throughout the region. The numbers shown reflect the actual number of permits issued during the calendar year of 2012. The value of these permits also is shown. In addition to the permit totals, we have attempted to give local officials some sense of the growth occurring within their areas via the color coded census tract maps that are also included. Finally, we have included an end-of-year assessment showing permit activity in the region by county for 2011 and 2012.

Catawba Regional collects building permit data by county, municipality and census tract for the major residential categories, as well as commercial and industrial. The data we collect is for new construction only with the exception of some industrial permits that represent upgrades to existing facilities. Our computerized database contains permit information from 1996 to the present.

Any questions you may have about the report or our permit database in general can be directed to Mike Vead at (803) 327-9041.

Note: Catawba Regional COG does not certify the accuracy of the data in this report; however, reasonable efforts have been made to insure the data is as accurate as possible.

The Catawba Region "At a Glance" 2012

Union County

Single Family Permits Number: 14 Value: \$ 1,866,567 Mobile Home Permits Number: 26 Value: \$ 697,474 Commercial Permits Number: 2 Value: \$ 893,500 Industrial Permits Number: 1 Value: \$ 14,802,635

York County

Single Family Permits Number: 1,070 Value: \$ 294,672,894 Multi Family Permits Number: 12(54) Value: \$ 26,415,176 Mobile Home Permits Number: 52 Value: \$ 1,235,252 **Commercial Permits** Number: 54 Value: \$ 93,640,636 **Industrial Permits** Value: \$ 185,851,525 Number: 11 * Multi Family Units

Chester County

Single Family Permits Number: 30 Value: \$ 5,300,957 Mobile Home Permits Number: 12 Value: \$ 793,731 Commercial Permits Number: 3 Value: \$ 14,994,711

Lancaster County

Single Family Permits Number: 747 Value: \$200,266,201 Multi Family Permits Number: 1(20) Value: \$1,150,189 Mobile Home Permits Number: 7 Value: \$119,390 Commercial Permits Number: 26 Value: \$30,187,523

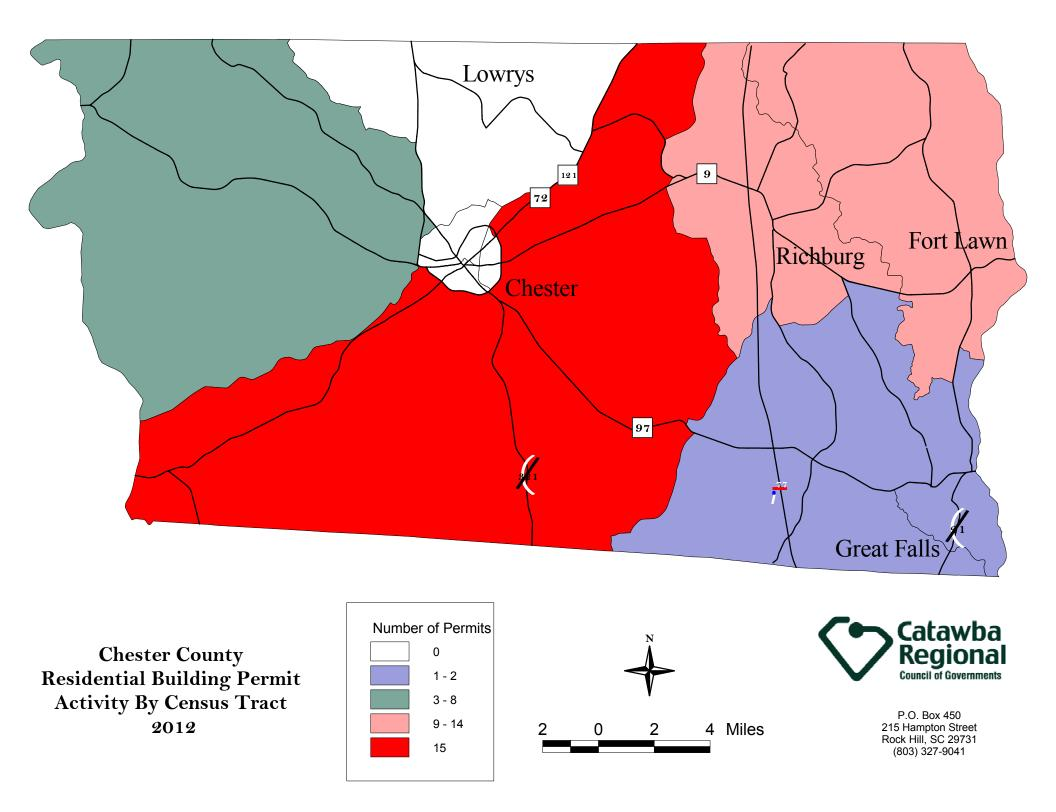
Chester County "At a Glance" 2012

Chester County*

Single Family Permits Number: 30 Value: \$ 5,300,957 Mobile Home Permits Number: 12 Value: \$ 793,731 Commercial Permits Number: 3 Value: \$ 14,994,711 * Total s for the entire County Chester

Commercial Permits Number: 1 Value: \$4,375,000

Source: Chester County Building and Zoning Department



Lancaster County "At a Glance" 2012

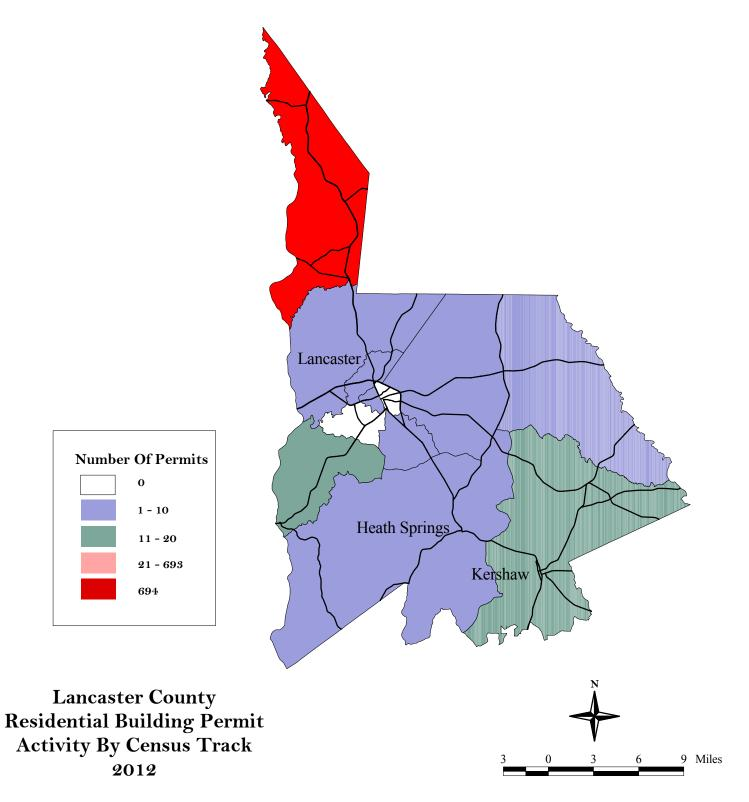
Lancaster County*

Single Family Permits Number: 747 Value: \$ 200,266,201 Multi Family Permits Number: 1(20) Value: \$ 1,150,189 Mobile Home Permits Number: 7 Value: \$ 119,390 Commercial Permits Number: 26 Value: \$ 30,187,523 *Totals for the entire County

Lancaster

Single Family Permits Number: 4 Value: \$ 841,797 Multi Family Permits Number: 1 (20) Value: \$ 1,150,189 Commercial Permits Number: 4 Value: \$ 13,361,869

Source: Lancaster County Building and Zoning Department City of Lancaster Office of Building, Licensing and Zoning





P.O. Box 450 215 Hampton Street Rock Hill, SC 29731 (803) 327-9041

Union County "At a Glance" 2012

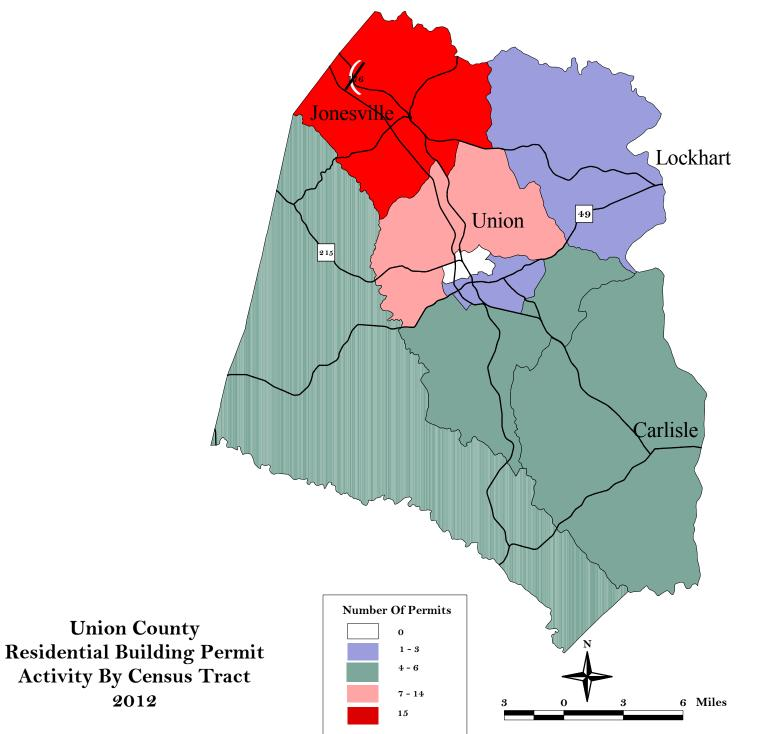
Union County*

Single Family Permits Number: 14 Value: \$ 1,866,567 Mobile Home Permits Number: 26 Value: \$ 697,474 Commercial Permits Number: 2 Value: \$ 893,500 Industrial Permits Number: 1 Value: \$ 14,802,635 *Totals for the entire County

Union

Mobile Home Permits Number: 1 Value: \$ 9,900 Commercial Permits Number: 2 Value: \$ 893,500

Source: Union County Assessors Office City of Union Building and Zoning Department





P.O. Box 450 215 Hampton Street Rock Hill, SC 29731 (803) 327-9041

Source: York County Building and Codes Department Town of Clover Building Codes Department Town of Fort Mill Building and Codes Department City of Rock Hill Building and Codes Department City of York Planning Department City of Tega Cay Development Services

York County "At a Glance" 2012

York County*

Clover

Single Family Permits Number: 33 Value: \$ 6,615,929 Multi Family Permits Number: 2(4) Value: \$ 198,000 Commercial Permits Number: 4 Value: \$ 2,528,886

Tega Cay

Single Family Permits Number: 58 Value: \$ 19,928,183 Commercial Permits Number: 3 Value: \$ 1,421,000

Single Family Permits Value: \$ 294,672,894 Number: 1,070 **Mulit Family Permits** Number: 12(54) Value: \$ 26,415,176 Mobile Home Permits Number: 52 Value: \$ 1,235,252 **Commercial Permits** Value: \$ 93,640,636 Number: 54 **Industrial Permits** Number: 11 Value: \$ 185,851,525 *Totals for the entire County

York

y PermitsSingle Family PermitsValue: \$ 19,928,185Number: 7Value: \$ 1,221,498PermitsCommercial PermitsValue: \$ 1,421,000Number: 4Value: \$ 2,351,069

Single Family Permits Number: 148 Value: \$ 37,899,887 Commercial Permits Number: 15 Value: \$ 45,103,963 Industrial Permits

Rock Hill

Value: \$ 177,205,094

Fort Mill

Number: 3

Single Family Permits Number: 146 Value: \$ 55,947,995 Commercial Permits Number: 6 Value: \$ 1,036,649

